# DI-60

## Panel Mount Weighing Indicator



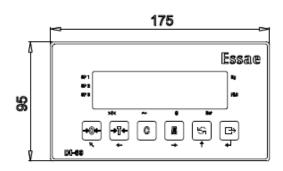


Ideal Weighing Indicator for PLC Integration

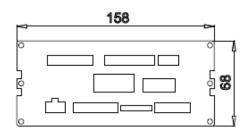
#### **Technical Specifications**

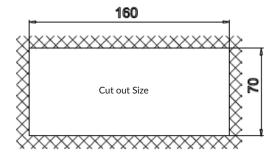
Model	DI-60
Capacity	150 kg to 50 ton (Supports)
Display	Green LED 0.56 inch
Resolution	1/10000 (Supports based on capacity and type of L/C Kit)
Load Cell	Up to Six Load cell kit (0.1mV to 19mV)
Power Supply	230V AC
Indicator Type	Panel Mount Indicator
Standard Interface	RS-232, RS-232/485 Modbus RTU
Optional Interface	Ethernet/IP, 4-20mA Analog output (16 bit), DIO (8 IN and 12 OUT- OC Type)

#### **Dimensions:**









### Essae-Teraoka Pvt. Ltd.



410, 100ft Road, 4th Block, Koramangala, Bengaluru-560 034



info@essae.com



http://www.essae.com



+91 80 2511 3000



1-800-425-3111



0-78488 12346



#### Your Essae representative

